



**Body Size** 

1/2"

**Multi-Couplings** 

# **MACH 2-Series**



#### **Technical Performance Data**

Body Size inch	Temperatur Range	Maximum operating pressure
1/2"	-30°C up to +110°C	250 bar


# Connecting box (Coupling Plate)

Complete unit including the base connector unit, its dust cover, a lever acting as a central locking device and 2 female couplings.



## **Plug Plate**

Complete unit including the connecting plug and 2 male tips, which meet the requirements of ISO 7241-1-A.



#### **Technical Description**

The couplings meet requirements of ISO 7241-1 Series A. Possibility to connect 2 hydraulic lines simultaneously. No coupling misconnection or accidental disconnection. Possibility of connecting under pressure up to 250 bar in one hydraulic line only.

#### Advantages

Central came locking system. Poppet style valving with a molded shaped seal to prevent seal washout at high flow rates.

## **Applications**

- Agricultural (front loaders, hedge cutters,...)
- Road service vehicles (road systems lorries, road sweepers, snowploughs,...)
- Industrial Applications

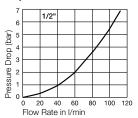
# **Working Pressure**

max. 250 bar

## **Working Temperature**

-30°C up to +110°C (NBR) depending on the medium.


#### Flow Capacity with Oil with Viscosity of 43cSt at 38°C as per ISO 7241/2-2000



Material		
Protective Cap	Thermoplastic	
Quick Connect Couplings/-Plugs	Steel	
Seals	NBR	
Locking Mechanism	Steel	
Casting Boxes	Steel	

# Installation

Mechanical attachment: 2 mounting holes Ø 8,5 mm



	1/2"
Α	100 mm
В	80 mm
С	55 mm
D	125 mm



Coupling Plate	MACH 2-Series
----------------	---------------

	End Configuration	Coupling (2 pcs.)	Top Casting (1 pc.)	Weight gr.	Part Number
	M 22 x 1,5 - DIN2353-15L	1/2"	1/2"	2723	MACH2-IA-B
The Thomas of					
	Other types of MACH 2 with	non-spill connection	ons are also available	e on request.	

Please consult us for further information.

#### Plug Plate MACH2-Series

	End Configuration	Coupling (2 pcs.)	Top Casting (1 pc.)	Weight gr.	Part Number
	M 22 x 1,5 - DIN2353-15L	1/2"	1/2"	1203	MACH2-IA-P
•					

# Spare Parts

Description	Part Number
Coupling seal	JT020117N0552
Coupling	LV54D6X5MLXC
Plug	LV14E6X5MLX